

# Patient Outcomes in KCNQ2 Developmental and Epileptic Encephalopathy (KCNQ2-DEE): Systematic Literature Review

Grant Maclaine, Michele H Potashman, Deepshikha Pawar, Sugandh Sharma, Katja Rudell, Jason Lerner, Vlad Coric, Anne T Berg, 5,6 John Millichap, 5,7 Gil L'Italien

¹Biohaven Bioscience Ireland Ltd, Dublin, Ireland; ²Biohaven Pharmaceuticals Inc., New Haven, CT, USA; ³Parexel International Ltd, Mohali, India; ⁴COA Science, Parexel International, London, UK; ⁵Department of Neurology, Northwestern University Feinberg School of Medicine, Chicago, IL, USA; ôDEE-P Connections, Washington, DC, USA; ôParexel International Ltd, Mohali, India; ôParexel International, London, UK; oParexel International Ltd, Mohali, India; ôParexel International, London, UK; oParexel International, London, UK; oParexel International, London, UK; oParexel International, London, UK; oParexel International, Ltd, Mohali, India; oParexel International, London, UK; oParexel International, London, UK; oParexel International, London, UK; oParexel International, London, UK; oParexel International, Ltd, Mohali, India; oParexel International, London, UK; oParexel International, Ltd, Mohali, India; oParexel International, Ltd, Mohali

DISCLOSURES: This study was funded by Biohaven Pharmaceuticals Inc. to conduct the study. GM, MHP, JL, VC and GL are employed by and hold stock/stock options in Biohaven Pharmaceuticals Inc., Biomarin and Encoded Therapeutics. JM has received fees from Biohaven Pharmaceuticals Inc., Biomarin, Eisai, Greenwich, Neurocrine, Praxis, UpToDate and Xenon, and serves on the board of directors for Child Neurology Foundation

### INTRODUCTION

- KCNQ2 developmental and epileptic encephalopathy (DEE) is an autosomal dominant neurodevelopmental disorder caused by variants in the KCNQ2 gene<sup>1,2</sup>
- Children with KCNQ2-DEE initially present with frequent seizures in infancy; however, seizures are often well-controlled in early childhood<sup>1,2</sup>
- Despite seizure control or spontaneous resolution, children often experience moderate-to-severe developmental impairments in motor, social, language or cognitive domains<sup>1,3,4</sup>
- Studies evaluating clinical observations and patient-/caregiver-reported outcomes will highlight the impact of KCNQ2-DEE and identify patientrelevant endpoints for clinical studies

### OBJECTIVE

 Conduct a systematic literature review (SLR) to identify clinically observed and caregiver-/patient-reported KCNQ2-DEE seizure and non-seizure outcomes

## METHODS

- The SLR was conducted according to Preferred Reporting Items for Systematic Reviews and Meta-Analyses (PRISMA) guidelines. Eligible studies met patient, intervention, comparator, outcome and study (PICOS) criteria (Table 1)
- No geographical or publication time restrictions were applied
- Search strategies were designed and databases (MEDLINE, EMBASE and PubMed), select congress proceedings and study bibliographies were searched on 24 August 2023

Table 1. PICOS criteria applied to studies to assess SLR eligibility

| Parameter                     | Inclusion criteria  |
|-------------------------------|---|
| Patient population            | Neonates and children aged ≤18 years  |
| Interventions and comparators | Any   |
| Study designs                 | Case reports/series, observational, non-randomised and single-arm trials, surveys, database/registry-based studies  |
| Outcomes                      | Seizure: clonic/tonic/tonic-clonic<br>seizures, myoclonic seizures, epileptic<br>spasms, seizures (motor, non-motor,<br>type not specified), status epilepticus,<br>seizure-free, seizure control |
|                               | Non-seizure <sup>a</sup> : neurological features, developmental or functional issues, characterisation of overall development/impairment, other areas   |

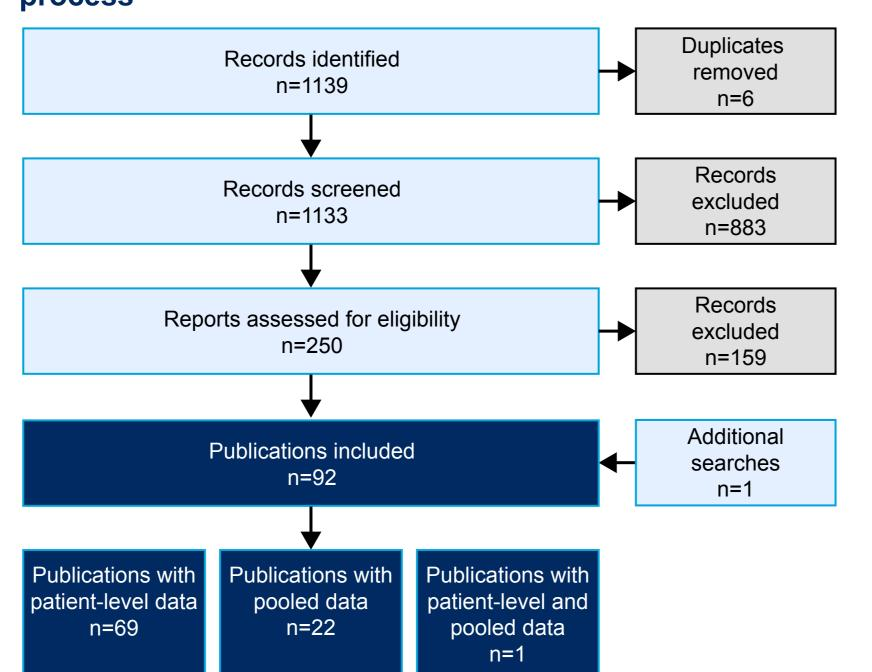
PICOS, patient, intervention, comparator, outcome and study; SLR, systematic literature review. <sup>a</sup>Non-seizure outcomes were further subdivided into categories. Neurological: muscle tone, cognitive, movement disorders, sensory, autonomic, other. Developmental/functional: gross motor, communication, fine motor, eating. Other areas: behaviour, sleep, orthopaedic, endocrine, other medical, death

### RESULTS

#### Studies included in the SLR

- Of 250 publications assessed for eligibility, 92 met the SLR inclusion criteria and data were fully extracted (Figure 1)
- Seventy publications reported patient-level data from 354 patients with KCNQ2-DEE

. PRISMA flow diagram of the study selection process



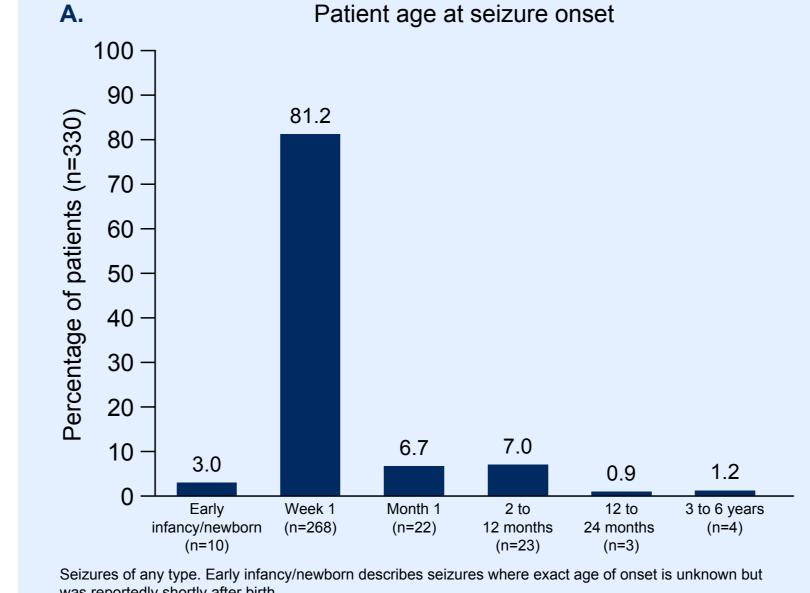
#### **Patient characteristics**

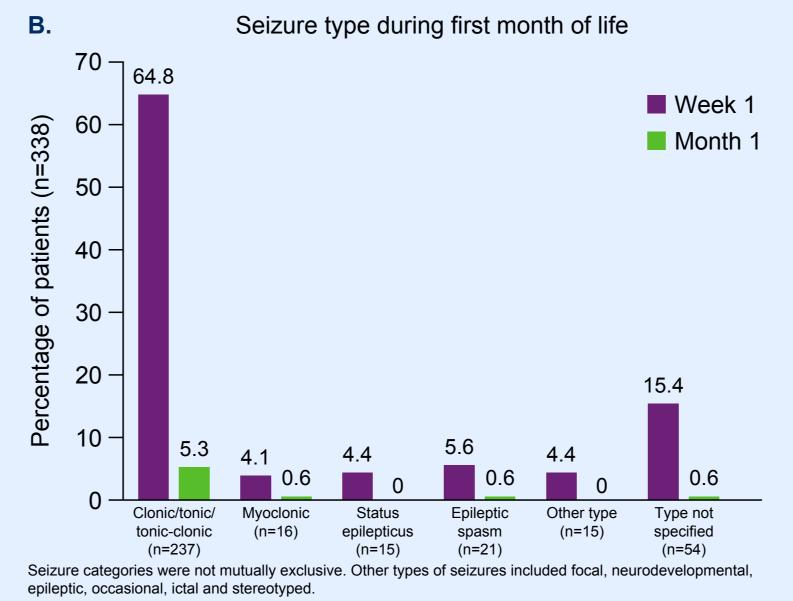
- For publications reporting patient-level data (n=70), age was documented for 146/354 (41.2%) cases Most (66.4%; n=97) patients were <5 years old (**Table 2**)
- The age range of patients in publications reporting pooled data (n=23) was 28 days to 43.6 years

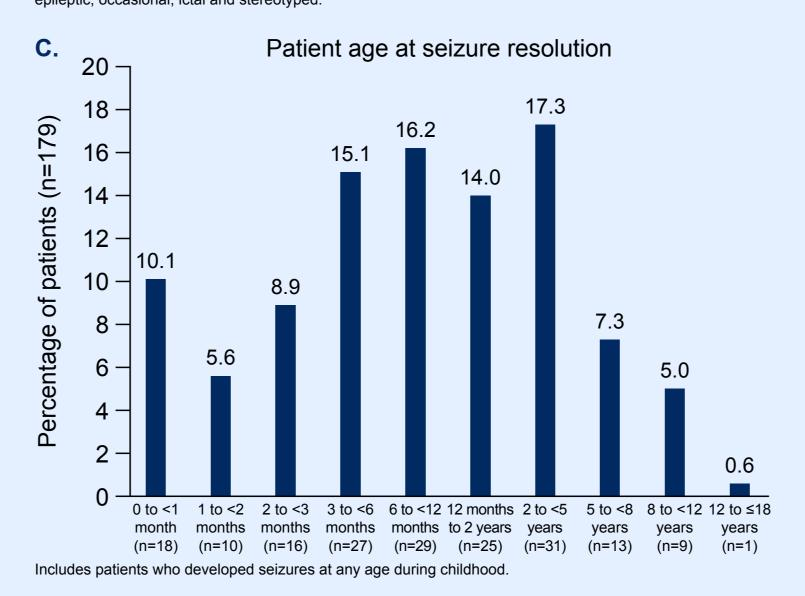
Table 2. Patient age range in publications reporting patient-level data

| patient level data                     |                 |
|--|-----------------|
| Patient age range (N=146) <sup>a</sup> | Patients, n (%) |
| 0 to <12 months                        | 35 (24.0)       |
| 12 months to <2 years                  | 22 (15.1)       |
| 2 to <5 years                          | 40 (27.4)       |
| 5 to <8 years                          | 30 (20.5)       |
| 8 to <12 years                         | 11 (7.5)        |
| 12 to ≤18 years                        | 8 (5.5)         |
| <sup>a</sup> Patient-level data only.  |                 |
|  |                 |

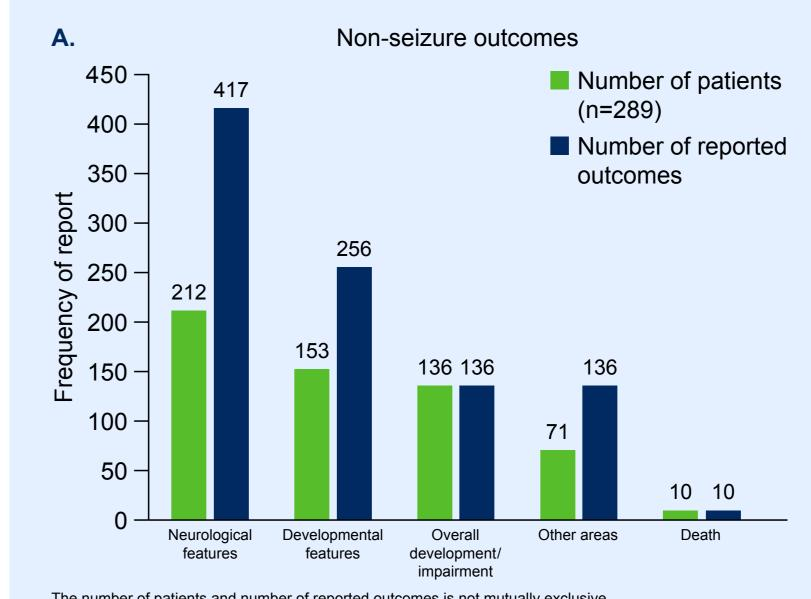
#### Figure 2. Seizure outcomes reported in patient-level publications

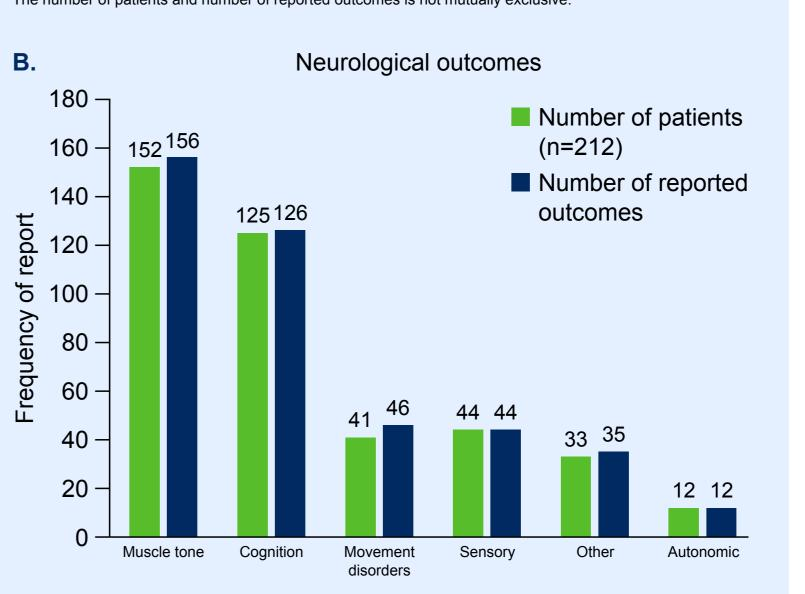


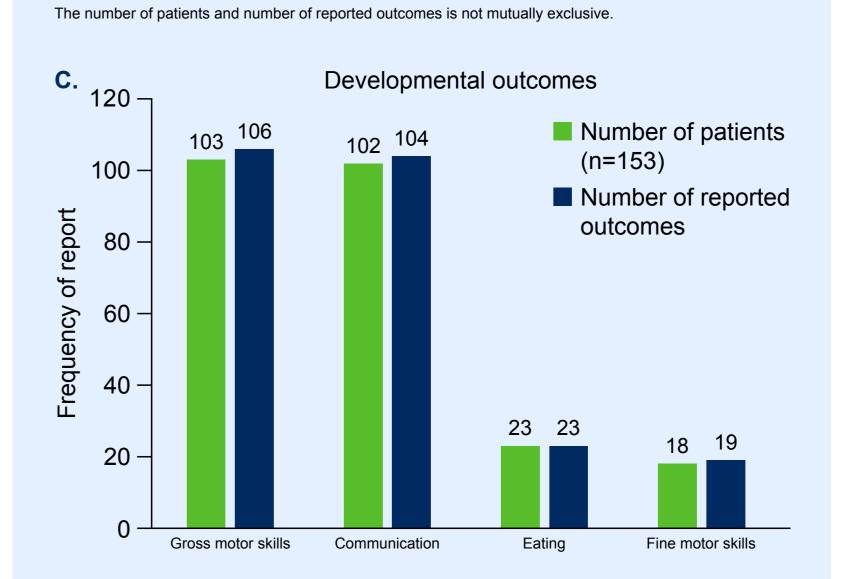




#### Figure 3. Non-seizure outcomes reported in patient-level publications







#### Seizure outcomes

- Seizures were reported for 338/354 (95.5%) patients with KCNQ2-DEE across 69 publications reporting patient-level
- Age of seizure onset was reported for 330/338 (97.6%) patients; seizure onset within the first week after birth was most common (Figure 2A)
- Clonic/tonic/tonic-clonic seizures were the most common seizure type reported during the first month of life (Figure 2B)
- Seizure resolution was reported for 190/338 (56.2%) patients; age of resolution was recorded for 179/190 (94.2%) patients. Most (87.0%) patients achieved seizure resolution by the age of 5 years (Figure 2C)
- Nineteen of 23 pooled data publications reported seizure outcomes; clonic/tonic/tonic-clonic seizures were the most common (11/19 studies; 57.8%). The proportion of affected patients ranged from 4.5–100.0%

#### Non-seizure outcomes

- Overall, 932 non-seizure outcomes were reported for 289 patients with KCNQ2-DEE in 70 publications reporting patient-level data
- Neurological and developmental/functional issues were most common (Figure 3A) and were typically reported in patients aged 2 to 5 years
- The most common neurological impairments were related to muscle tone and cognition (Figure 3B)
- Gross motor skills and communication difficulties were the most common developmental impairments (Figure 3C)
- Non-seizure outcomes were reported in 23 pooled data publications; neurological (n=11/23; 47.8%) and developmental impairments (n=10/23; 43.5%) were the most common

# CONCLUSIONS

- ► In patients with KCNQ2-DEE, both seizure and non-seizure outcomes are clinically relevant and impact child development
- While seizures typically present in infancy and resolve in early life, non-seizure outcomes manifest at birth and gain more prominence as children age, resulting in the majority of patients experiencing neurological and/or developmental impairments
- This study highlights the frequency of reported seizure and non-seizure outcomes that may inform the development of patient-relevant endpoints for clinical studies investigating KCNQ2-DEE therapies

**ACKNOWLEDGEMENTS:** Medical writing support was provided by Laura Graham, PhD, of Parexel and funded by Biohaven Pharmaceuticals Inc.

**REFERENCES:** 

Accessed 10 May 2024.

1. Berg AT et al. *Ann Clin Transl Neurol*. 2021;8:666–676.

2. Miceli F et al. 2022 https://www.ncbi.nlm.nih.gov/books/NBK32534/

3. Berg AT et al. *Epilepsy Behav*. 2020;111:107287. 4. Yang GM et al. Acta Pharmacol Sin. 2023;44:1589–1599.

The number of patients and number of reported outcomes is not mutually exclusive

a copy of this

